

# ASSEMBLY INSTRUCTIONS COASTER FINE FURNITURE



Fine Furniture for every stage of life

115158 (B1&B2) Counter Height Table

REVISION 0: 12/08/2021

## ITEM: 115158 (B1&B2)



#### **ASSEMBLY INSTRUCTIONS**

#### **ASSEMBLY TIPS:**

- 1. Remove hardware from box and sort by size.
- 2. Please check to see that all hardware and parts are present prior to start of assembly.
- 3. Please follow attached instructions in the same sequence as numbered to assure fast & easy assembly.



#### **WARNING!**

- 1. Don't attempt to repair or modify parts that are broken or defective. Please contact the store immediately.
- 2. This product is for home use only and not intended for commercial establishments.



ASSEMBLY TIME

15 MINUTES

### **PARTS IDENTIFICATION**

**B1 (BOX 1)** 

A TOP



1PC

**B2 (BOX 2)** 

B LEG



4PCS

C DRAWER BOX



1PC

### **HARDWARE IDENTIFICATION**

### Z-B2 (BOX 2) - HARDWARE PACK IS LOCATED IN 115158(B2)

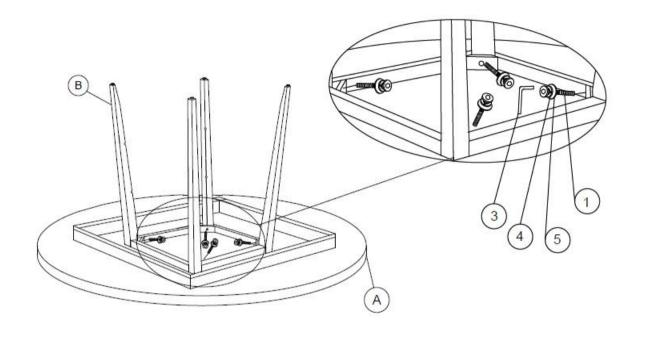
1	SHORT BOLT (JCBB M8 X 60mm)	<b>9—<i>mmm</i></b>	4PCS
2	LONG BOLT (JCBB M8 X 80mm)	<b>d</b> — <i>ນນນນນ</i>	8PCS
3	ALLEN WRENCH (M5 - BLK)		1PC
4	LOCK WASHER (M8 - BLK)		12PCS
5	FLAT WASHER (M8 - BLK)		12PCS

## ITEM: 115158 (В1&В2)

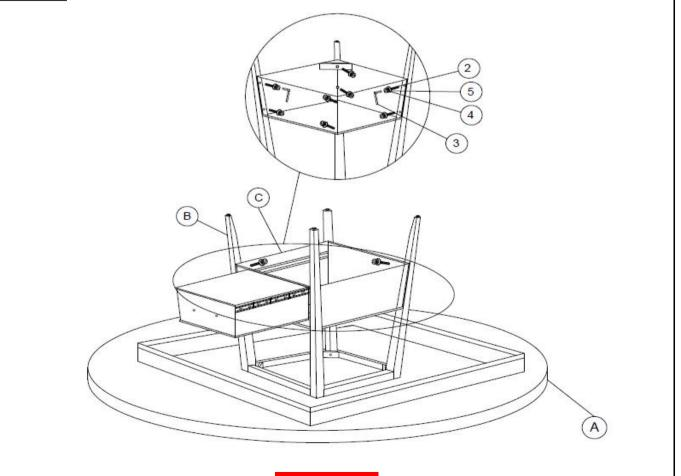


COASTERFURNITURE.COM

# ASSEMBLY INSTRUCTIONS STEP 1



## STEP 2

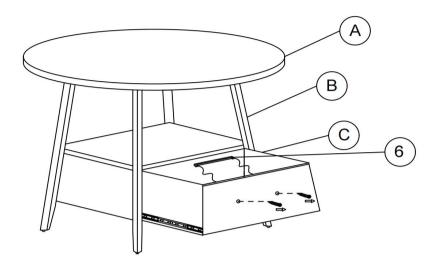


PAGE 3 OF 4


## ITEM: 115158 (В1&В2)



# ASSEMBLY INSTRUCTIONS STEP 3



### STEP 4



# STEP 5 COMPLETE



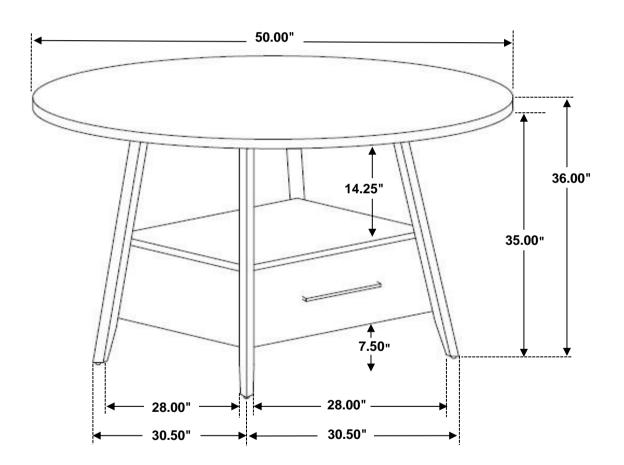


COASTERFURNITURE.COM

## ITEM: 115158 (В1&В2)



Inner Size of Drawer: 19.50"W X 14.25"D X 5.50"H X 0.50"T



Note: Dimension tolerance ±5%