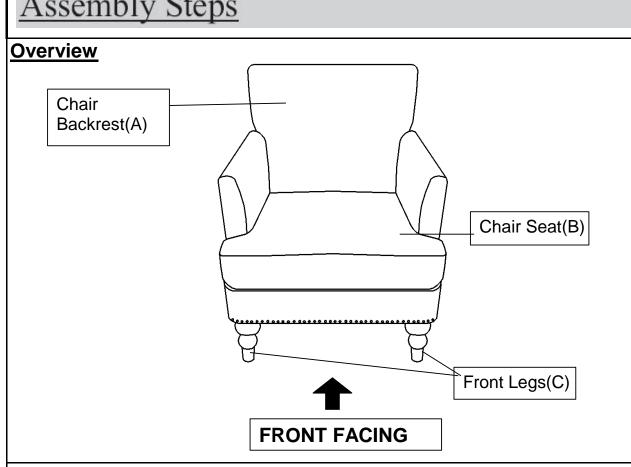


С		Front Leg	2
D		Hind Leg	2
Hardware			
Label	Picture	Description	QTY
1)		Washer Ring	7
Assembly Preparation			
Before Beginning Assembly:			
 Read instructions, cover to cover- Have 2 adults on hand for assembly- Do not assemble on flooring or carpet- Assemble on a clean non-marring surface (packing foam)- Save all packaging until finished- 			

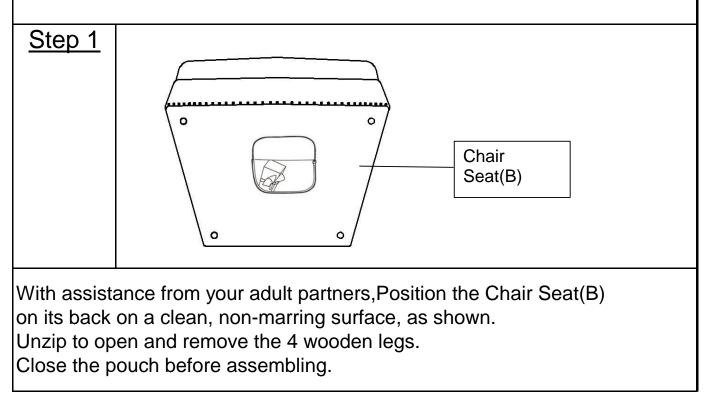
Assembly Steps

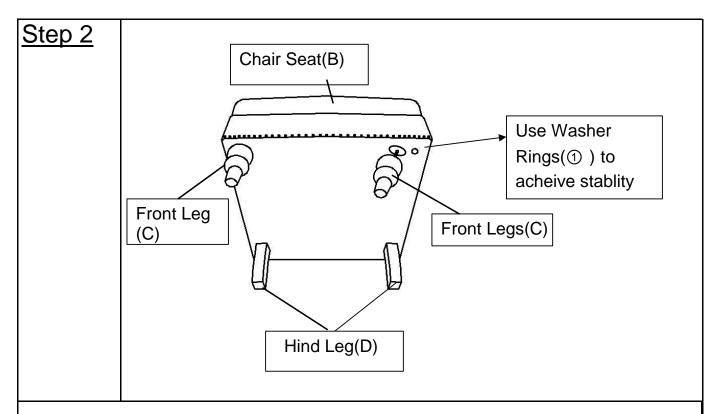


This CHAIR has multiple parts and may require up to 30 minutes to assemble.

To give you an overview of the CHAIR parts, the above picture is to help you put the various parts into perspective.

Please read through the instructions below to familiarise yourself with the parts and steps before assembly.



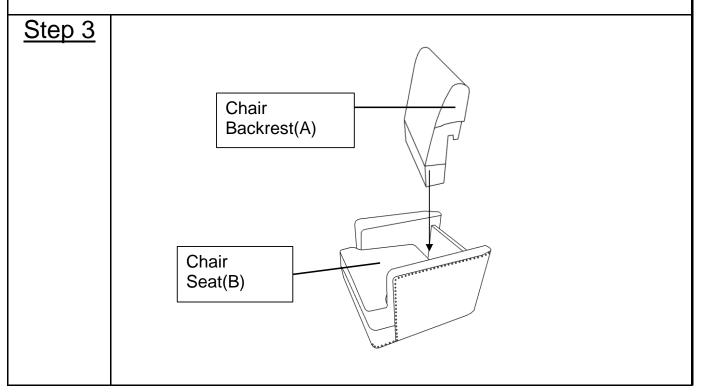


Install the first Front Leg(B) into the bottom of the Chair Seat(B) by placing one Washer Ring(1) onto the threaded stem.

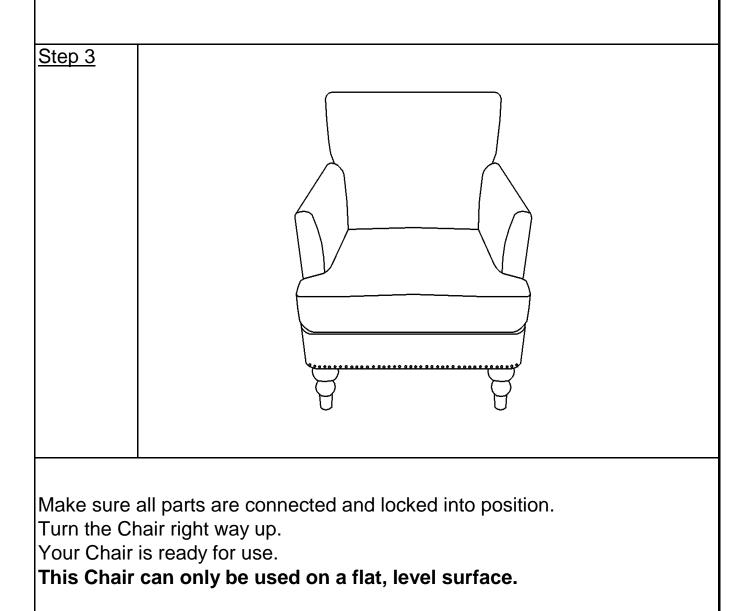
Insert the threaded stem of the Front Leg(C) into the front mounting position of the Chair Seat(B) then tighten by turning the leg clockwise until the leg is completely secure.

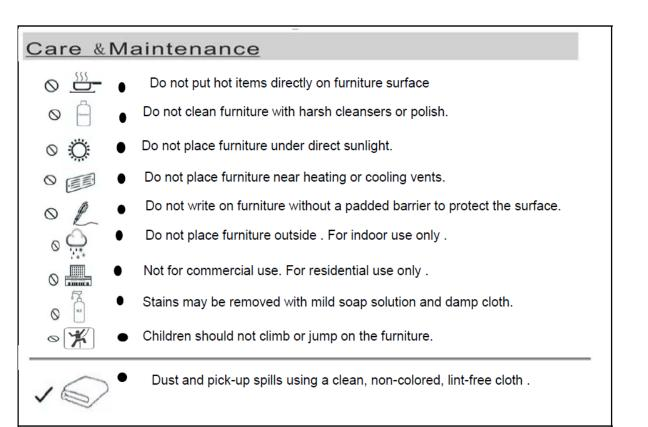
Repeat this process with the remaining three Legs.

Note: The use of the Washer Rings are OPTIONAL and are especially useful to help alleviate slight wobbles. Some Legs may need more than one whilst some Legs may not need any.



Position yourself behind the chair. Place Chair Backrest(A)into theChair Seat(B).While tilting theChair Backrest(A) slightly forward. Then gently pull the Chair Backrest(A) towards you while pushing it down all the way into the Chair Seat (B)slot located to the rear of the Chair Seat(B). (as marked by the arrow above).





What is Proposition 65?

Proposition 65 is a California law that requires warning labels on products that may contain one of more than 800-plus chemicals or ingredients that the California Office of Environmental Health Hazard Assessment (OEHHA) has deemed to cause cancer or other reproductive toxicity. Chemicals and elements on this list include wood dust, brass, and other everyday substances, which can be found in very common household items, such as: lamps, tableware, jewelry, crystal glasses, electric cords, beauty products, automobiles, and furniture.

Why Did I Find a Proposition 65 Warning on My Home Goods Product?

We include Proposition 65 warnings on all of our products because there is always a chance that one of the 800-plus common chemicals and ingredients listed under this law could potentially be on our furniture or packing materials. We risk large fines under this law, if we don't include this warning. **Should I worry?**

We realize you may be worried finding this warning on our products, but we want to reassure you that the hazardous exposure limits for any of these chemicals have never been found on furniture products that we've shipped to our customers. Additionally, this warning label is very common and can be found on almost every piece of furniture sold in the state of California.

Just How Common Are Proposition 65 Warnings?

Proposition 65 warnings have become so common in California that it is hard to take a trip to a local bank, grocery store, or restaurant without finding at least one warning. In fact, even the Disney Land Resort has a Proposition 65 warning:

